THE SCHOOL DISTRICT OF OSCEOLA COUNTY, FLORIDA

817 Bill Beck Boulevard • Kissimmee • Florida 34744-4492 Phone: 407-870-4600 • Fax: 407-870-4010 • www.osceolaschools.net

Superintendent of Schools

Dr. Debra P. Pace

SCHOOL BOARD MEMBERS

District 1 - Jay Wheeler

407-973-4141

District 2 - Kelvin Soto

407-870-4009

District 3 – Tim Weisheyer

407-361-0235

District 4 - Clarence Thacker - Vice Chair

407-870-4009

District 5 – Ricky Booth – Chair

407-870-4009



Agenda

Business Advisory Board Meeting Bill Collins Conference Room

Administrative Complex 817 Bill Beck Boulevard Kissimmee, Florida

Wednesday, June 27, 2018 7:30 A.M.

- 1. Approve Minutes of May 23, 2018
- 2. Review Impact Fee & Sales Tax Report
- 3. Budget Update
- 4. Facilities Update
- 5. Next regular meeting: Wednesday, July 25, 2018 @ 7:30 a.m. in the Bill Collins Conference Room

Business Advisory Board Minutes May 23, 2018

Members Present: Robert Bass, Mel Welch, Grant Lacerte, Shawn Hindle, Charlie Rogers & Turner Wallis

Members Absent: Stacy McCland

Others/Guests: Frank Kruppenbacher, Marc Clinch, Mark Lockard, Rhonda Blake, Maribel Vallellanes, Randy Shuttera, Luz

Skerrett, Angela Barner, & Pat Alderman

Mr. Rogers called the meeting to order.

Introductions

Minutes

The minutes from the April 25, 2018, meeting were approved with all ayes.

Impact Fee and Sales Tax Reports

Ms. Vallellanes reviewed the Impact Fee & Sales Tax Reports as of April 30, 2018.

 Impact Fee Revenues
 Impact Fee Expenditures
 Impact Fee Credits

 YTD: \$29.5M
 Expenditures: \$39.4M
 \$3.5M outstanding

Prior year: \$30.9M/Decrease of \$1.4M Majority at Toho High School

There was discussion of the February and March county collection being low. The county is still having issues with their new system and they are still working on auditing transactions.

Infrastructure Sales Surtax Revenue Infrastructure Sales Surtax Expenditures (1/4 cent)

YTD: \$11M as of 3/31/2018 YTD Expenditures: \$1.7M
Increase of \$956,000 from prior year Majority for debt service & chiller replacements & some remodeling

School Capital Outlay Surtax Revenue School Capital Outlay Surtax Expenditures (1/2 cent)

YTD: \$22M as of 3/31/2018

YTD Expenditures: \$10.5M

Majority for debt service, comprehensive remodel approx.. \$5.3M & repair

projects approx.. \$5.1M

Budget Update

Ms. Barner stated the Budget Workshop held on May 15, 2018, confirmed Impact Fee revenue forecast. She also stated the next Budget Workshop would be on June 5, 2018, and the Union Impasse hearing was on May 31, 2018.

Mr. Kruppenbacher related information regarding the Superintendent's stand on the bargaining issue and asked for the BAB members support for the Superintendent's recommendation not to use the district's reserve funds. Motion and second was made to support the Superintendent's recommendation. The motion was approved with all ayes.

Facilities Update

Mr. Clinch & Mr. Lockard provided an updated Power Point presentation and reviewed various projects that facilities and maintenance are working to complete. There was a discussion of the traffic signal at Tohopekaliga High School and the Sheriff's practice fields.

BAB Meeting Dates

The Business Advisory Board has agreed to meet the 4th Wednesday of every month for their monthly meeting. The next meeting will be held on Wednesday, June 27, 2018 @ 7:30 a.m. in the Bill Collins Conference Room.

SDOC Business Advisory Board Impact Fee Revenue For the period ending 5/31/2018

Impact Fee Revenue: Current and Three- Year History	- Fiscal Year								
	2014 - 20	015	2015 - 2	2016	2016 - 2	017	2017 - 2018		
MONTH	Revenue	Units	Revenue	Units	Revenue	Units*	Revenue	Units*	
July	\$ 1,842,828	215	\$ 2,168,067	259	\$ 2,474,886	253	\$ 3,197,541	375	
August	2,046,717	234	1,847,463	253	2,874,446	301	2,963,407	313	
September	1,882,522	234	2,384,543	358	3,177,159	335	2,987,439	296	
October	2,516,674	308	2,912,821	383	2,536,646	261	2,076,217	216	
November	2,148,642	281	3,485,509	444	3,156,311	317	2,942,186	295	
December	1,638,980	203	3,047,440	360	2,888,904	319	4,902,215	635	
January	1,300,016	159	2,246,278	286	2,766,539	278	3,566,327	439	
February	1,359,028	165	2,862,805	343	3,495,023	390	1,180,911	118	
March	2,392,729	283	3,080,304	348	3,016,274	328	2,624,898	288	
April	1,788,992	227	3,080,131	336	4,526,549	595	3,044,872	328	
May	1,734,269	221	2,910,994	348	3,998,982	503	5,265,044	123	
June**	2,493,755	337	3,886,379	419	3,400,398	420			
TOTAL	\$ 23,145,152	2,867	\$ 33,912,735	4,137	\$ 38,312,117	4,300	\$ 34,751,056	3,426	

Impact Fee Revenue Analysis For Fiscal Year Ending June 30, 2018						
Final Budget: Forecasted Revenue	\$ 40,419,283					
BAB Recommended Adjustment						
Adjusted Estimated Revenue - FY18		\$ 40,419,283				
-22Y.						
Actual:	£ 24 754 05C					
Actual Revenue as of 5/31/2018	\$ 34,751,056					
Annualized revenue based on current collections	7	37,910,243				
Projected excess/(shortfall):		\$ (2,509,040				
As a percentage of adjusted estimate		-6.219				

Educational Impact Fee Rates								
Type of Dwelling		ffective 27/2015	-	rior to 27/2015	Increase			
Single Family & Townhomes	\$	10,147	\$	8,702	\$	1,445		
Mobile Homes		5,973		4,960		1,013		
Multi-family Units		6,048		5,665		383		

^{*}Number of Units as computed based on reports received by the City of Kissimmee, City of St. Cloud, and Osceola County The number of units reported for May does not include permits processed by the BOCC

^{**}Accrual

SDOC Business Advisory Board Impact Fee Expenditures For the period ending 5/31/2018

Impact Fee Expenditures: Current and Three-Year History	Fiscal Year							
PROJECT NAME		2014 - 2015	1	2015 - 2016	1	2016 - 2017		2017 - 2018
Debt Service	\$	8,306,141	\$	8,508,275	\$	5,111,761	\$	*
Other:								
Buses				498,235				800,000
Celebration High School Wing Addition				76,815				
Celebration High School Space Reconfiguration						693,782		
Celebration K8 Space Reconfiguration		634,699		263,214				
Central Avenue Elementary Wing Addition								
Chestnut Elementary Space Reconfiguration		23,497		69,285				
Discovery Intermediate Space Reconfiguration				268,236		883,697		633,528
Harmony High School Wing Addition		4,865,199		948,670		89,319		
Hickory Tree Elementary Wing Addition								
Horizon Middle School Space Reconfiguration				433,802				
Kissimmee Middle School Space Reconfiguration				552,434				
Land								
Middle AA - Harmony Area						720,742		2,157,158
NeoCity Academy								210,377
Poinciana High School Wing Addition						4,852,724		1,922,624
Renovations								
Sunrise Elementary Space Reconfiguration		2,000		74,703				
Tohopekaliga High School				746,914		23,483,798		37,996,294
Westside K-8 Renovation						607,467		702,517
Subtotal Other:	\$	5,525,395	\$	3,932,308	\$	31,331,529	\$	44,422,498
TOTAL	\$	13,831,535	\$	12,440,583	\$	36,443,290	\$	44,422,498

SDOC Business Advisory Board Outstanding Impact Fee Credits For the period ending 5/31/2018

Entity	Ai	Amount Issued Redeemed		Redeemed		Balance
Avatar - Countywide	\$	8,585,695	\$	7,237,780	\$	1,347,915
ICI - Flora Ridge EFBD		4,000,000		2,175,656		1,824,344
TOTAL	\$	25,085,695	\$	21,913,436	\$	3,172,259

SDOC Business Advisory Board School Capital Outlay Surtax Revenue For the period ending 5/31/2018

THE RESERVE OF THE PARTY OF THE	Fisca	Fiscal Year					
MONTH	2016 - 2017	2017 - 2018					
July	₩	\$ 2,859,082					
August	-	2,194,580					
September	•	2,154,461					
October		2,664,318					
November		2,083,815					
December	-	2,206,964					
January		3,339,209					
February	\$ 1,951,205	2,495,202					
March	2,014,520	2,066,220					
April	2,912,640	3,596,735					
May	2,222,938						
June*	2,049,228						
TOTAL	\$ 11,150,531	\$ 25,660,586					

School Capital Surtax Analysis For Fiscal Year Ending June 30, 2018							
Adjusted Estimated Revenue - FY18			\$	28,988,692			
Actual:							
Actual Revenue as of 4/30/2018		25,660,586					
Annualized revenue based on current	colle	ctions		30,792,703			
Projected excess/(shortfall):			\$	1,804,011			
As a percentage of adjusted estimate				6.22%			

^{*}Accrual

SDOC Business Advisory Board Infrastructure Sales Surtax Revenue For the period ending 5/31/2018

Sales Tax Revenue: Current and Three-Year History	Fiscal Year								
MONTH	2	014 - 2015	2015 - 2016		2	2016 - 2017	2017 - 201		
July	\$	838,913	\$	909,859	\$	1,428,859	\$	1,432,353	
August		900,024		1,072,805		1,046,947		1,101,673	
September		841,678		867,329		947,552		1,081,142	
October		1,093,569		1,144,236		1,255,528		1,366,944	
November		824,162		907,822		920,847		1,044,372	
December		814,353		931,706		1,018,097		1,132,027	
January		1,369,072		1,455,983		1,522,982		1,649,693	
February		872,259		969,344		987,974		1,248,395	
March		956,680		1,029,625		1,011,257		1,039,021	
April		1,448,481		1,558,745		1,583,680		1,799,463	
May		998,267		1,029,386		1,109,801			
June*		1,172,285		894,435		1,026,513			
TOTAL	\$	12,129,743	\$	12,771,275	\$	13,860,037	\$1	2,895,083	

Infrastructure Sales Surt	tax A	ınalysis	- 1	data Nasari				
For Fiscal Year Ending June 30, 2018								
Budget:	24							
Final Budget: Forecasted Revenue	\$	14,494,346						
BAB Recommended Adjustment		/4						
Adjusted Estimated Revenue - FY18			\$	14,494,346				
Actual:								
Actual Revenue as of 4/30/2018		12,895,083						
Annualized revenue based on current collections		12,033,003		15,474,100				
Projected excess/(shortfall):			\$	979,754				
As a percentage of adjusted estimate		1		6.76%				

^{*}Accrual

SDOC Business Advisory Board School Capital Outlay Surtax Expenditures (1/2 Cent) For the period ending 5/31/2018

		l Year
Type of Expenditure	2016-2017	2017-2018
Debt Service	\$ 136,948	\$ 2,117,995
Comprehensive Renovations:		
Denn John Middle School	20,694	1,169,831
Michigan Avenue Elementary School	113,645	3,020,021
St. Cloud Middle School	24,503	11,319
Subtotal Debt Service and Comprehensive Renovations		\$ 6,319,166
Other:		11 11 11 11 11 11 11 11 11 11 11 11 11
Carpet Replacements/Flooring:		
Celebration High School		\$ 113,225
Central Elementary School	\$ 199,992	\$ 113,225
Cypress Elementary School	150,000	
Discovery Intermediate School	130,000	
Harmony High School	134,345	
Hickory Tree Elementary School	175,762	
Horizon Middle School	57,471	
Narcoossee Middle School		25 400
Neptune Middle School	85,119	25,400
Pleasant Hill Elementary School		325,215
Poinciana Academy of Fine Arts	152 225	9,750
Reedy Creek Elementary School	152,325 273,427	94,691
Ventura Elementary School	315,274	343
Chiller Replacements:	313,274	
Celebration K-8 School	165,020	699.056
Horizon Middle School	286,509	688,956
Kissimmee Middle School	190,700	83,172
Poinciana High School	190,700	147,998
HVAC Repairs/Replacements:		93,780
Celebration High School		147,504
Discovery Intermediate School		276,418
Harmony Community	23,497	270,418
Hickory Tree Elementary School	14,455	
Kissimmee Elementary School	14,433	79,521
Ross E. Jeffries Campus	8,840	6,040
Fencing:	0,040	0,040
Boggy Creek Elementary School		3,114
Celebration High School		740
Central Elementary School		800
Highlands Elementary		1,852
Harmony High School		2,645
Lakeview Elementary School		1,579
Liberty High School	8,198	1,3/9
Narcoossee Middle School	0,138	3,072
Neptune Middle School		48,596

Type of Expenditure	2016-2017	2017-2018
Sunrise Elementary School		6,568
Osceola County School for the Arts	19,245	
Fire Alarms:		
Partin Settlement Elementary School	31,298	
Poinciana Academy of Fine Arts	7,015	23,776
Painting and/or other repairs:		
Boggy Creek Elementary School	3,715	
Celebration K-8 School	153,714	3,553
Central Elementary School	35,120	55,858
Chestnut Elementary School		22,930
Cypress Elementary School		25,761
Discovery Intermediate School		92,077
Flora Ridge Elementary School	29,806	
Gateway High School		19,880
Harmony Community School		39,935
Harmony High School	247,400	66,648
Hickory Tree Elementary School	17,133	73,323
Horizon Middle School	54,287	49,131
Kissimme Elementary School		32,467
Kissimmee Middle School	27,270	48,340
KOA Elementary		45,486
Lakeview Elementary School	2,091	1,613
Liberty High School	71,922	102,366
Narcoossee Elementary School		44,500
Narcoossee Middle School		129,279
Neptune Elementary School	50,269	33,755
Neptune Middle School	33,559	8,700
New Beginnings		24,187
Parkway Middle School	5,224	22,905
Partin Settlement Elementary School		1,649
Pleasant Hill Elementary School	2000000	59,334
Poinciana Academy of Fine Arts	46,424	23,284
Ross E. Jeffries Campus		6,495
St. Cloud Elementary School	9,988	26,774
Sunrise Elementary School		74,455
Ventura Elementary School		123,984
Parking Lot Resurface / Bus Loop / Concrete:		90.053
Boggy Creek Elementary School		80,052 6,818
Chestnut Elementary Transportation		93,864
Renovations:	5,194	33,004
Gateway High School	3,194	23,461
Roofing:		23,401
Celebration K-8 School	31,923	861,761
Deerwood Elementary School	9,068	107,771
Safety & Security Equipment	3,000	101,222
Security Modifications		129,378
Technology Infrastructure	1,422,045	664,087
Subtotal Other	4,554,644	5,511,838
TOTAL	\$ 4,691,592	\$ 11,831,004

SDOC Business Advisory Board Infrastructure Sales Surtax Expenditures (1/4 Cent) For the period ending 5/31/2018

Sales Tax Expenditures: Current and Three Year History	Fiscal Year						
Type of Expenditure		2014-2015		2015-2016		2016-2017	2017-2018
Debt Service	\$	7,232,187	\$	6,881,502	\$	6,938,488	\$ 6,527,828
Other:							
Athletic Facilities	\$	326,799	\$	366,452	\$	10,665	\$ 6,707
Bathroom Renovations				***			
Buildings				16,406		183,968	33,477
Chiller Replacements				***************************************		54,421	544,772
Communications				1,370,450		4,355	
Driveway/Parking Lot Resurface							
Ed Technology		1,276					
Equipment							
Fire Hydrants/Fire Main Loop							
Hvac Repair/Replacement							
Land Purchase		8,400				3,400	
Lighting							
Maint/Renov		19,523					
Media Retrieval System							
Remodeling		209,827		488,224		154,604	800,615
Renovations		149,034				5,926	
Rent/Purchase Portables		548,693		376,267			
Repair/Repaint		6,557					
Retrofit		1,255,303		1,224,623		162,942	
Roofing		3,065					
School Computers		763,089		6,130			
Shade Cover							
Signage		589					
Site Drainage							
Tech Installation		17,000					
Subtotal Other:	\$	3,309,155	\$	3,848,552	\$	580,281	\$ 1,385,571
TOTAL	\$	10,541,342	\$	10,730,054	\$	7,518,769	\$ 7,913,399



Osceola School District

From Good to Great: Building a Legacy





- I. Design & Construction Department Update
 - a. Projects in Planning
 - b. Projects in Design
 - c. Projects in Construction
 - d. NeoCity Academy Update

TOTAL



Project	Budget	Proposed Opening
BCES Cafeteria Décor	\$55,000	2019
CAES Cafeteria Décor	\$55,000	2019
Celebration New ES	\$25,380,061	2020-2021
Old Hickory Tree New ES	\$26,916,559	2022-2023
Elementary West Kissimmee "D"	\$26,027,204	2021-2022
K-8 Kindred "AA"	\$42,779,358	2022-2023
SCMS Comprehensive	\$30,564,629	2020-2021
PNHS Classroom Addition "B"	\$8,747,884	2020-2021
CLHS Shelving & Doors	\$22,683	2019
2018/2019 Cyclical	\$4,000,000	TBD

\$189,658,378

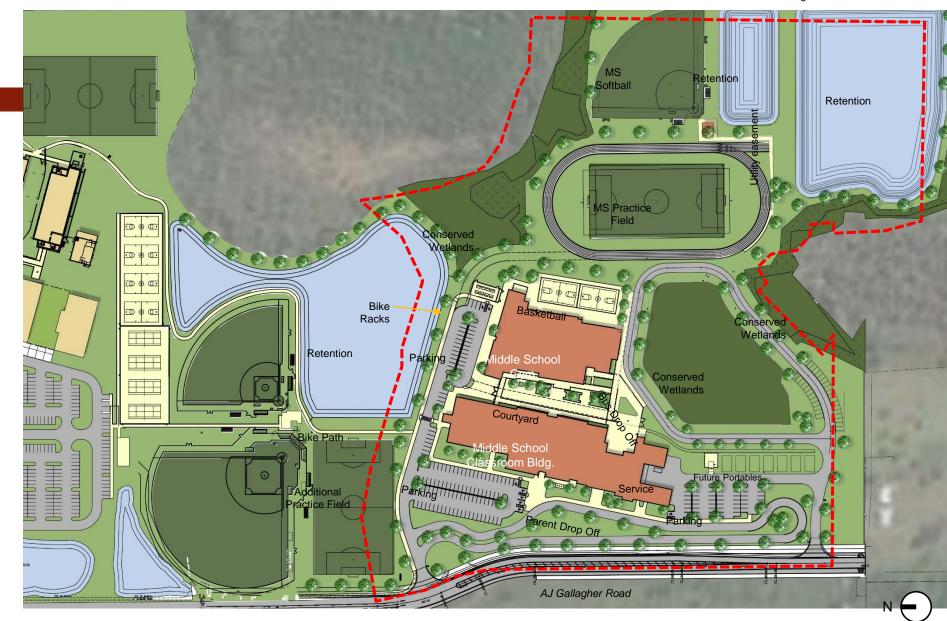


NPMS Rear Bus Loop CLHS Shelving and Door NeoCity Academy NCMS Kitchen Serving Line PNHS Chiller Replacement PNHS Gutter Replacement LBHS Site Traffic Pattern DWES Parking Resurfacing PHES Parking Resurfacing PWMS Lighting/HVAC DJMS Comprehensive OCSA Generator HRHS Kitchen Generator LBHS Kitchen Generator KMMS Kitchen Generator KMMS Kitchen Generator Misc. Capital Projects \$27	70,000 TBD 70,000 TBD 2,683 7/23 8,000,000 9/3/3 550,595 5/7/3 597,508 8/10 4,155 5/26 4,155 5/26 80,355 5/31 79,729 5/1/3 72,649 5/21 88,950 5/30 8,085,803 5/1/3 0,793 6/19 17,631 10/1	3/2018 /2018 /2019 0/2018 3/2018 1/2018 1/2018 1/2018 1/2018 1/2018 1/2018
---	---	--




Projects in Construction

Project	Budget	Substantial Completion Date
MAES Comprehensive	\$31,213,822	7/15/2019
HRHS Ag Building	\$521,060	9/7/2018
Tohopekaliga HS	\$89,000,000	6/14/2018
HRMS New School	\$40,279,258	10/25/2019
LBHS CTE Addition	\$112,974	10/17/2018
SCHS CTE Addition	\$215,181	10/17/2018
NCMS Athletic Field	\$82,680	8/1/2018
REJE Extended Day Roof	\$97,980	6/15/2018
HTES Electrical Upgrade	\$235,000	10/31/2018
oTECH St Cloud Diesel Mech	\$1,501,187	12/30/2018
Administration Paving	\$381,770	8/02/2018
NeoCity Freshman Campus	\$207,596	7/27/2018
NPMS Restroom Renovation	\$82,214	7/29/2018
PWMS Restroom Renovation	\$80,690	8/4/2018
OCSA Security Upgrades	\$113,496	7/31/2018
Misc. Capital Projects (10)	\$894,365	TBD
TOTAL	\$165,019,273	





Harmony Middle School



MAES Comprehensive





MAES Comprehensive




Tohopekaliga High School







Tohopekaliga High School



NeoCity Academy

- Design Development Design Submitted 5-1-2018
- Board Workshop 6-5-2018
- Construction NTP 9-11-2018
- Substantial Completion 6-30-2019

13 RENDERINGS

VIEW LOOKING AT MAIN ENTRANCE





Business Advisory Board Comments and Discussion

From Good to Great: Building a Legacy